Vol. 8, No. 4, 2023

WAYS TO IMPROVE THE EFFICIENCY OF WASTEWATER TREATMENT OF A CARDBOARD AND PAPER MILL

Larysa Sablii^{1 © 0}, Veronika Zhukova^{1 0}, Jakub Drewnowski ^{2 0}

¹National Technical University of Ukraine "Igor Sikorsky Kyiv Polytechnic Institute", 37, Beresteyskyi Ave, Kyiv, 03056, Ukraine ² Department of Sanitary Engineering, Faculty of Civil and Environmental Engineering, Gdansk University of Technology, 11/12, G. Narutowicza Str., Gdansk, 80-233, Poland larisasabliy@ukr.net

https://doi.org/10.23939/ep2023.04.210

Received: 19.10.2023

© Sablii L., Zhukova V., Drewnowski J., 2023

Abstract. The results of research on physical and chemical methods for the preliminary treatment of wastewater of a cardboard and paper factory in Khmelnytskyi region of Ukraine are presented. At the cardboard and paper factory, wastewater is treated at a sewage treatment plant, which includes sand traps, primary radial sedimentation tanks, aeration tanks with activated sludge regenerators, secondary radial sedimentation tanks, and bioponds. The use of coagulation and chlorination methods before biological treatment in aeration tanks was proposed. Alumoflock 18 % was used as a coagulant, polyacrylamide was used as a flocculant, and sodium hydroxide was used as an alkalizing reagent. The study was conducted on a mixture of industrial and domestic wastewater with COD and BOD₅ – 3200 and 1575 mg/dm³, respectively, and on industrial wastewater with COD and BOD₅ – 4480 and 1960 mg/dm³, respectively. The effects of reducing COD and BOD5 indicators in the first case after coagulation were 30 and 40 %, after chlorination -37.81 and 43.17 %, respectively, in the second after coagulation – 28.57 and 47.24 %, respectively. It was established that a significant proportion of organic substances according to the COD indicator is in a dissolved state - 60-70 %. It has been proven that as a result of chlorination, the maximum reduction of "pure" COD is achieved, therefore, the possibility and expediency of chlorination of water after the secondary settling tank with increased doses should be considered in the wastewater treatment technology of the cardboard and paper factory.

Keywords: industrial wastewater, cardboard and paper factory, coagulation, alumoflock, chlorination.

1. Introduction

Wastewater from paper and board mills is a significant contributor to environmental and water pollution. This water is a complex polydisperse system containing significant concentrations of mineral and organic contaminants. Organic substances present in wastewater cause complex changes in water bodies (Harif et al., 2021). They violate the established abiotic conditions and are involved in chemical and biochemical processes. As a result, irreversible changes in the composition of biocenoses occur, and the water quality of the river is significantly reduced.

Wastewater contains pulp and paper fibres, fillers, dyes, latexes, emulsions, adhesives, etc. Industrial wastewater is characterised by a high content of suspended solids (SS), organic pollutants in terms of COD and BOD, high temperature (over 30 °C), specific smell, grey colour, and high turbidity.

Sources of organic substances include cellulose degradation products generated during bleaching and processing. These are substances such as aliphatic (alcohols, amines, acids, aldehydes, etc.) and terpene hydrocarbons, aromatic hydrocarbons of the phenolic series, low molecular weight alcohols, fatty acids, etc. Due to the high content of organic matter, wastewater

For citation: Sablii, L., Zhukova, V., Drewnowski, J. (2023). Ways to improve the efficiency of wastewater treatment of a cardboard and paper mill. *Journal Environmental Problems*, 8(4), 210–216. DOI: https://doi.org/10.23939/ep2023.04.210

is characterised by high COD values ranging from 800 to 2000 mg/dm³. BOD₅ values are in the range of 500–800 mg/dm³. The BOD₅/COD ratio has average values, indicating the possibility of using a biological method of wastewater treatment. BOD₅/COD has a value in the range from 0.2 to 0.7. Suspended solids range from 900 to 3000 mg/dm³. Therefore, factory wastewater requires preliminary mechanical treatment, which results in the removal of coarse, suspended solids and some colloidal particles (Ashrafi et al., 2015). The presence of low concentrations of phosphorus and nitrogen compounds in wastewater indicates that they should be added to the water for the biological process.

Today, the most common methods of wastewater treatment at paper and board mills are physical and chemical: reagent treatment – coagulation, flocculation, chemical and electrochemical oxidation (Eskelinen. et al., 2010; Birjandi et al., 2016), and biological, both aerobic and anaerobic. The use of reagent methods requires the purchase of chemical reagents: coagulants based on iron, aluminium, expensive flocculants or strong oxidants: ozone (Naoyuki et al., 2010; Ramosa et al., 2009), hydrogen peroxide (Fenton method) (Eskelinen . et al., 2010), and does not provide high treatment efficiency in the conditions of multicomponent pollution. Adsorption methods (Shaveta et al., 2018) can be used for wastewater treatment and require sophisticated equipment.

The most affordable and effective method in terms of high efficiency of the treatment process, low construction and operation costs, and environmental impact, in particular on natural water bodies, is the biological method (Ram, 2010; Singh, 2014; Cabrera, 2017; Schnell, 2011), namely aerobic (Curtis, 2010; Dubeski, 2001) and anaerobic (Tielbaard, 2002; Habets, 2007) processes.

At a cardboard and paper mill in Khmelnytskyi region, Ukraine, wastewater is treated at a sewage treatment plant that includes sand traps, primary radial settling tanks, squeeze-out aeration tanks with activated sludge regenerators, secondary radial settling tanks, and bioponds. The capacity of the treatment plant is 7000 m³/day. The aeration tanks are designed for 14 hours of aeration and 12 hours of regeneration. To provide the activated sludge microorganisms with nutrients, nitrogen and phosphorus compounds are dosed into the wastewater before the biological stage. Air is supplied by blowers using a pneumatic aeration system through tubular aerators installed in the aeration tanks. The main disadvantage of the wastewater treatment plant is the insufficient efficiency

of wastewater treatment from organic pollutants in terms of COD and BOD, which necessitated research to find and use methods of preliminary treatment of factory wastewater (up to the biological stage) by means of physical and chemical treatment using coagulation, flocculation and chemical oxidation with active chlorine.

The aim of the study is to investigate the processes of wastewater treatment of a cardboard and paper mill using physicochemical methods – coagulation and oxidation – to increase the efficiency of organic pollution removal in terms of COD and BOD.

2. Materials and Methods

A series of samples of the following types of wastewaters were collected for analysis:

- a mixture of industrial and domestic wastewater from the intake chamber of the sewage treatment plant of a cardboard and paper mill;
- industrial wastewater directly from the production site.

In the first case (for a mixture of wastewater), the following treatment was envisaged: coagulation and sedimentation followed by chlorination, and the following indicators were determined: pH; suspended solids; COD; BOD₅ for the initial wastewater (before treatment), water after coagulation and sedimentation, and chlorinated coagulated water (after all treatments).

In the second case (for industrial wastewater), coagulation and sedimentation methods were used and the same indicators were determined for the initial and coagulated water.

The COD value in wastewater was assessed on the basis of a standard method using the bichromate method, the BOD₅ value was determined by the difference in the concentration of dissolved oxygen before and after incubation of the wastewater sample for 5 days in a thermostat at a temperature of 20 °C. The concentration of dissolved oxygen was determined by the Winkler iodometric titration method. The pH value was determined by the potentiometric method, and the concentration of suspended solids was determined by the gravimetric method (by dry matter).

Reagents with the following doses were used for the study:

for coagulation:

- alumoflock 18 % 0.6 cm³/dm³
- sodium hydroxide 55 mg/dm³;
- polyacrylamide flocculant 2 mg/dm³.

The volume of sludge after settling was 20 %.

The reagent used for chlorination was: – active chlorine – 42 mg/dm³.

3. Results and Discussion

The study of the process of wastewater treatment at a cardboard and paper mill using the coagulation method showed the following.

Coagulation was successful in both cases. The results of wastewater analyses are shown in Tables 1

and 2. In the clear water obtained after settling, in the first case, suspended solids decreased from 127 to 15 mg/dm³, and in the second – from 162 to 20 mg/dm³.

The following can be noted in terms of BOD₅ and COD. *In the case of a mixture of industrial and domestic wastewater*. In the mixture of wastewater from the receiving chamber of the sewage treatment plant, after coagulation, BOD₅ is reduced by 40 %, and COD – by 30 %.

 $Table\ 1$ Changes in the characteristics of a mixture of industrial and domestic wastewater of a cardboard and paper mill in the processes of coagulation, sedimentation and chlorination

| | Name of the indicator | Unit of measurement | Wastewater | | | |
|--------|--|------------------------------------|-----------------|-------------------------------------|---|--|
| Number | | | Output | after coagulation and sedimentation | after coagulation, sedimentation and chlorination | |
| 1 | рН | _ | 6.3 | 7.1 | 7.25 | |
| 2 | Suspended solids | mg/dm ³ | 127 | 15 | 15 | |
| 3 | COD | mgO ₂ / dm ³ | 3200 | 2240 | 1990 | |
| 4 | BOD ₅ | mgO ₂ / dm ³ | 1575 | 945 | 895 | |
| 5 | COD – BOD ₅ ("pure" COD) | mgO_2/dm^3 | 1625 | 1295 | 1095 | |
| 6 | Ratio COD / BOD ₅ | _ | 2.03 | 2.37 | 2.22 | |
| 7 | Ratio BOD ₅ / COD | - | 0.49 | 0.42 | 0.45 | |
| 8 | BOD ₅ reduction | mgO ₂ / dm ³ | 630 (40 %) | | | |
| | | | 680 (43.17 %)* | | | |
| 9 | COD reduction | mgO ₂ / dm ³ | 960 (30 %) | | | |
| | | | 1210 (37.81 %)* | | | |
| 10 | "Pure" COD reduction | mgO_2/dm^3 | 330 (20.3 %) | | | |
| | | | 530 (32.62 %)* | | | |

^{*} Calculated differences between the values of the initial wastewater and water after coagulation, sedimentation and chlorination.

The ratio of BOD₅/COD for subsequent biological treatment in the aeration tanks of the sewage treatment plant should be greater than 0.5. In this case, the results showed that coagulation worsened the ratio from 0.49 to 0.42. The second, lower, half of Table 1 (lines 5–10) shows the results of some recalculations of BOD₅ and COD, which characterise the efficiency of wastewater treatment from organic pollutants using the applied methods of coagulation, sedimentation and chlorination.

The "pure" COD is defined as the difference between COD and BOD₅ and allows to estimate the content of hardly oxidisable organic pollutants. It is determined, for example, for a mixture of industrial and domestic wastewater at the inlet (in untreated wastewater) and after coagulation and sedimentation: $3200-1575=1625\ mgO_2/dm^3$ (lines 3, 4, column 4 of Table 1).

The decrease in COD concentration, which is the sum of BOD_5 and "pure" COD (in Fig. 1, the COD value is displayed as the height of the whole column), confirms the effectiveness of using both coagulation alone and a combination of coagulation and subsequent chlorination (Fig. 1). A higher percentage of removal, namely "pure COD" -32.62 %, is observed after coagulation and chlorination (Fig. 2).

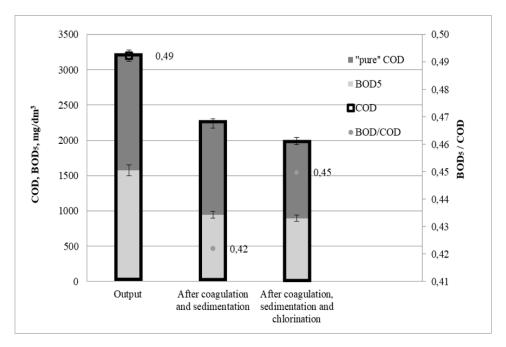


Fig. 1. Dynamics of organic matter concentration by COD, BOD₅ and the value of the BOD₅/COD ratio

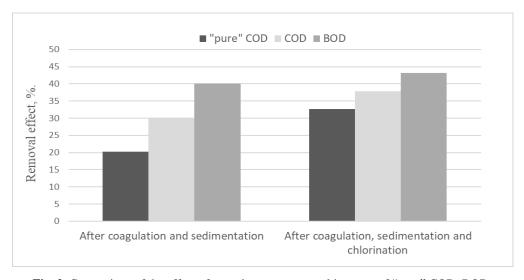


Fig. 2. Comparison of the effect of organic matter removal in terms of "pure" COD, BOD₅ and COD after coagulation and after coagulation and chlorination

The following indicators were obtained as a result of chlorination. In the wastewater from the intake chamber of the CWS, after coagulation, sedimentation and chlorination, BOD₅ decreased by 43.17 % and COD by 37.81 %. Chlorination (separately, after coagulation and sedimentation) resulted in a 3.18 % reduction in BOD₅ and a 7.82 % reduction in COD.

Chlorination compared to coagulation further reduced BOD_5 by 5.3 % and COD by 11.17 %. The ratio of BOD_5/COD in the case of coagulation and chlorination decreased from 0.49 to 0.45.

The "pure" COD of the wastewater (excluding its BOD₅) after coagulation and chlorination decreased

by only 530 mgO₂/dm³ or 32.62 % compared to the "pure" COD of the wastewater (excluding its BOD_5) after coagulation – 330 mgO₂/dm³ or 20.3 %.

The "pure" COD of wastewater (excluding its BOD_5) between coagulated and chlorinated wastewater decreased by only 200 mgO₂/dm³ or 12.4 %. In the case of production wastewater from a cardboard and paper mill, the COD value decreased from 4480 to 3200 mgO₂/dm³ (Table 2, Fig. 3), which is 28.57 %.

After coagulation, BOD_5 decreased by 47.24 %, and "pure" COD (excluding BOD_5) decreased by only 354 mgO_2/dm^3 or 14.05 % (Fig. 4).

 $Table\ 2$

Changes in the parameters of industrial wastewater from a cardboard and paper mill in the process of coagulation and sedimentation

| Number | Name of the indicator | Unit of | Wastewater | |
|----------|-------------------------------------|------------------------------------|----------------|--------------------------------|
| Nullibei | Name of the mulcator | measurement | Output | After coagulation and settling |
| 1 | рН | - | 6.5 | 7.2 |
| 2 | Suspended solids | mg/dm ³ | 162 | 20 |
| 3 | COD | mgO_2/dm^3 | 4480 | 3200 |
| 4 | BOD_5 | mgO_2/dm^3 | 1960 | 1034 |
| 5 | COD – BOD ₅ ("pure" COD) | mgO_2/dm^3 | 2520 | 2166 |
| 6 | Ratio COD / BOD ₅ | _ | 2.28 | 3.09 |
| 7 | Ratio BOD _{5/} COD | _ | 0.43 | 0.32 |
| 8 | BOD ₅ reduction | mgO ₂ / dm ³ | 926 (47.24 %) | |
| 9 | COD reduction | mgO ₂ / dm ³ | 1280 (28.57 %) | |
| 10 | "Pure" COD reduction | mgO_2/dm^3 | 354 (14.05 %) | |

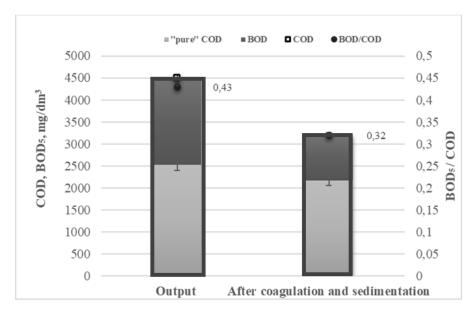


Fig. 3. Dynamics of organic matter concentration in terms of "pure" COD and BOD₅ for the initial industrial wastewater and after its coagulation

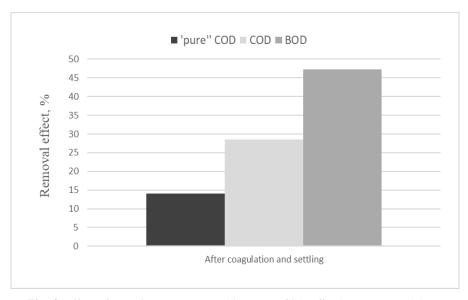


Fig. 4. Effect of organic matter removal in terms of "pure" COD, BOD₅ and COD after coagulation and settling of industrial wastewater

To assess the effectiveness of biological wastewater treatment at a paper and board mill, the COD/BOD₅ ratio and the inverse of BOD₅/COD are determined (lines 5, 6 of Tables 1 and 2). The acceptable ratio should be greater than 0.5. In other words, BOD₅ should be at least half of COD, otherwise the reduction of COD in the process of wastewater treatment using activated sludge will not ensure the achievement of acceptable values of indicators (COD less than 70–80 mgO₂/dm³), since microorganisms are not always able to decompose highly oxidised compounds during the aerobic process, which will be too much at a BOD₅/COD ratio > 0.5.

As can be seen from Tables 1 and 2 (lines 7, 8), the use of coagulation and sedimentation can reduce BOD₅ in the first and second cases by 40 % and 47.17 %, COD – by 30 % and 28.57 %, respectively. These indicators indirectly indicate the percentage of organic contaminants (according to BOD₅) and the total organic content (according to COD) in the wastewater in suspended and colloidal forms. At the same time, it should be noted that coagulation is more effective in reducing BOD₅ than COD, which indicates that most of the hard to oxidise compounds are in the dissolved state.

In order to evaluate these values in non-relative terms and eliminate the influence of BOD₅, the COD reduction minus the corresponding BOD₅ (line 7 of Tables 1 and 2) is recalculated as a percentage before and after coagulation and sedimentation (for 1 case of coagulation, sedimentation and chlorination) – line 10 of Tables 1 and 2.

The use of oxidation (high-dose chlorination) of coagulated wastewater in the first case reduced BOD_5 and COD by 3.18 % and 7.82 %, respectively, which in terms of "pure" COD was already 12.4 % (lines 8–10 of Table 1).

4. Conclusions

As a result of the study of the coagulation process for the treatment of wastewater from a cardboard and paper mill, a decrease in suspended solids, BOD and COD was obtained.

The ratio of BOD₅/COD was less than 0.5, and this should be taken into account when adjusting the composition of wastewater (by changing the ratio of easily and hardly oxidisable substances due to the identification and reduction of chemical components coming from production).

It has been established that a significant proportion of organic substances in terms of COD is in a dissolved state -60-70 %.

During the coagulation of wastewater, the treatment efficiency in terms of BOD_5 was found to be 40-47 %.

It has been established that chlorination results in the maximum reduction of "pure" COD, therefore, in the technology of wastewater treatment of a cardboard and paper mill, the possibility and feasibility of chlorination of water after the secondary settling tank with increased doses should be considered.

It should be noted that the use of reagents in the doses used in the studies is unlikely to be economically feasible, but it would be advisable to arrange an oxidant-biocoagulator before the primary settling tank, where activated sludge is used instead of reagents.

References

Ashrafi, O., Yerushalmi, L., & Haghighat, F. (2015). Wastewater treatment in the pulp-and-paper industry: A review of treatment processes and the associated greenhouse gas emission. *Journal of Environmental Management*, 158, 146–157. doi: https://doi.org/10.1016/j.jenvman.2015.05.010

Birjandi, N., Younesi, H., & Bahramifar, N. (2016) Treatment of wastewater effluents from paper-recycling plants by coagulation process and optimization of treatment conditions with response surface methodology. *Applied Water Science*, 6, 339–348.

Cabrera, M., & Ahmad, Z. (2017). Biological Wastewater Treatment and Resource Recovery. Pulp Mill Wastewater: Characteristics and Treatment. In Z. Ahmad (Ed.), Biological Wastewater Treatment and Resource Recovery (Chapter 7). doi: https://doi.org/10.5772/62795

Curtis, W. (2010). Updating a model of pulp and paper wastewater treatment in a partial-mix aerated stabilization basin system. *Water Science and Technology*, 62(6), 1248–1255. doi: https://doi.org/10.2166/wst.2010.934

Dubeski, C. V., & Branion, R. (2001). Biological treatment of pulp mill wastewater using sequencing batch reactors. *Journal of Environmental Science and Health*, 36, 1245–1255. doi: https://doi.org/10.1081/ESE-100104875

Eskelinen, K., Särkkä, H., Kurniawan, T. A., & Sillanpää, M. (2010). Removal of recalcitrant contaminants from bleaching effluents in pulp and paper mills using ultrasonic irradiation and Fenton-like oxidation, electrochemical treatment, and/or chemical precipitation: A comparative study. *Desalination*, 255(1-3), 179–187. doi: https://doi.org/10.1016/j.desal.2009.12.024

Habets, L., & Driessen, W. (2007). Anaerobic treatment of pulp and paper mill effluents – status quo and new developments. *Water Science and Technology*, *55*(6), 223–230. doi: http://dx.doi.org/10.2166/wst.2007.232

Harif, S., Aboulhassan, M. A., & Bammou, L. (2021). Overview of wastewater characteristics of the cardboard industry.

- Scientific Study and Research: Chemistry and Chemical Engineering, 22, 1–11. Retrieved from https://pubs.ub.ro/dwnl.php?id=CSCC6202101V01S01A0001
- Hubbe, M. A., Metts, J. R., Hermosilla, D., Blanco, M. A.,
 Yerushalmi, L., Haghighat, F., & Elliott, A. (2016).
 Wastewater treatment and reclamation: A review of pulp and paper industry practices and opportunities.
 BioResources, 11(3), 7953–8091. doi: http://dx.doi.org/10.15376/biores.11.3.Hubbe
- Naoyuki, K., Takahiro, N., Hirokazu, O., & Hiroshi, M. (2010). Treatment of Paper and Pulp Mill Wastewater by Ozonation Combined with Electrolysis. *Journal of Water and Environment Technology*, 8(2), 99-109. doi: http://dx.doi.org/10.2965/jwet.2010.99
- Ram, C., Rani, P., & Gebru (2020). Pulp and paper industry wastewater treatment: use of microbes and their enzymes. *Physical Sciences Reviews*, 5, 8–10. doi: https://doi.org/ 10.1515/psr-2019-0050
- Ramosa, S., T. Poznyak, I. Chairez, & I. Córdova (2009).
 Remediation of lignin and its derivatives from pulp and paper industry wastewater by the combination of chemical

- precipitation and ozonation. *Journal of Hazardous Materials*, 169(1-3), 428–434. doi: https://doi.org/10.1016/j.jhazmat.2009.03.152
- Schnell, A., Hodson, P. V., Steel, P., Melcer, H., & Carey, J. H. (2000). Enhanced biological treatment of bleached kraft mill effluents II. Reduction of mixed function oxygenase (MFO) induction in fish. *Water Research*, *34*(2), 501–509. doi: https://doi.org/10.1016/S0043-1354(99)00161-X
- Shaveta, K., Anju, M., & Sanjeev, G. (2018). Treatment of pulp and paper mill effluent using low-cost adsorbents: An overview. *Journal of Applied and Natural Science*, 10(2), 695–704. doi: http://dx.doi.org/10.31018/jans.v10i2.1769
- Singh, P., & Srivastava, A. (2014). Enzymatic color removal of pulp and paper mill effluent by different fungal strains. *International Journal of Pharmaceutical and Biological Sciences*, 5(3), 773–783.
- Tielbaard, M., Wilson, T., Feldbaumer, E., & Driessen, W. (2002). Full-scale anaerobic treatment experiences with pulp mill evaporator condensates. *In Proceedings of the TAPPI Environmental Conference*. TAPPI Press, Atlanta, 621–634.